À

DANISH TECHNOLOGICAL INSTITUTE

Teknologiparken Kongsvang Allé 29 DK-8000 Aarhus C +45 72 20 20 00 Info@teknologisk.dk www.teknologisk.dk

Page 1 of 7 Init.: mmh/mjld Report no.: 201854-2-EN Appendices: 1

Assignor:	Dolle A/S Vestergade 47 DK-7741 Frøstrup
Item:	Loft ladder, model Clickfix 76G. outer frame measuring 1175 x 676 mm.
Sampling:	The test material was forwarded by the client and received at the Danish Technological Institute, Aarhus on 2023-07-03. The test material was labelled "201854-2" by the laboratory.
Period:	Testing took place on 2023-07-03.
Method:	EN 1026:2016 - Windows and doors - Air permeability - Test method
Result:	Class 4 at ± 600 Pa according to EN 12207:2016 – Windows and doors – Air permeability – Classification
Terms:	This analysis/test was conducted accredited in accordance with international requirements (ISO/IEC 17025:2017) and in accordance with the General Terms and Conditions of Danish Tech- nological Institute. The test results solely apply to the tested item. This analysis report/test report may be quoted in extract only if Danish Technological Institute has granted its written consent.
Place:	2023-09-26, Danish Technological Institute, Building and Construction, Aarhus.

Performed by:

Mads Borregaard Hansen Consultant, Engineering

DIGITALLY SIGNED DOCUMENT

DANISH TECHNOLOGICAL INSTITUTE





<u>Co-reader:</u>

Morten Jul Laegaard Business Manger

Test report

REPORT NO.: 201854-2-EN



Test procedure

The test specimen is a loft ladder made of wood with an insulated trapdoor and a 3-section ladder mounted with a spring system and with a sealing of the type Q-lon.

The client has provided the following information about the construction of the test specimen:

Product name	CF76G: 1175 x 676: H/H: CPL 240: FH: ST1: 3D/4F/4B/12T: 76GI
Length x width	1175 x 676 mm
Gaskets	White Q-LON. see appendix 1
Trapdoor	Outer measure 1103 x 603 mm – insulated with mineral wool

The loft ladder is mounted in a plate to facilitate the mounting in the test rig, without in any way hinder its normal function. The mounting in the test rig is vertical.

The test conditions and the dimensions of the test specimen are measured by the laboratory and are:

Width	Height	Area	Length of joint	Temperature	Relative humidity	Atmospheric pressure
[mm]	[mm]	[m²]	[m]	[°C]	[%]	[hPa]
676	1175	0.793	3.55	22.5	45.2	989





Photo 1: Specimen before testing

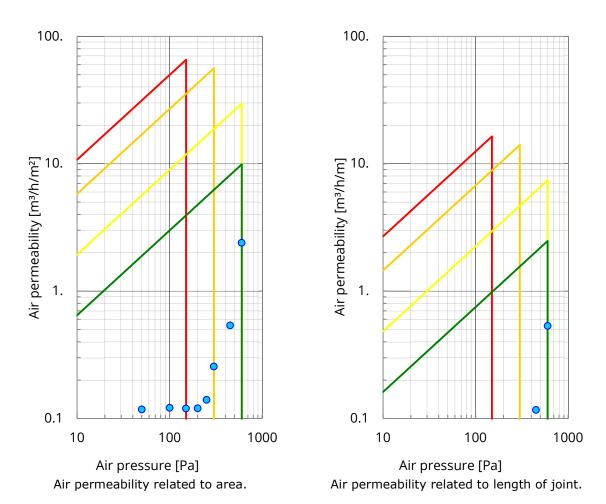
Photo 2: Specimen during testing



Test results

Air permeability – Positive air pressure						
Air pressure	Air flow	Air flow	Air flow	Class	Class	
	Total	Area	Length of	Area	Length of	
			joint		joint	
[Pa]	[m³/h]	[m³/h/m²]	[m³/h/m]	[-]	[-]	
50	0.10	0.12	0.03	4	4	
100	0.10	0.12	0.03	4	4	
150	0.10	0.12	0.03	4	4	
200	0.10	0.12	0.03	4	4	
250	0.11	0.14	0.03	4	4	
300	0.20	0.26	0.06	4	4	
450	0.42	0.54	0.12	4	4	
600	1.90	2.40	0.53	4	4	

Air permeability – Positive air pressure

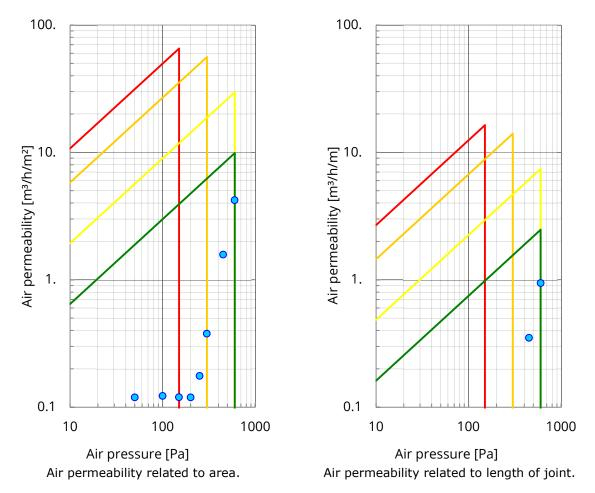


The graphs show the classification in relation to the area and the length of joint. Classes 1-4 are indicated by red. orange. yellow and green fields respectively.

REPORT NO.: 201854-2-EN Page 4 of 5



Test results –	Air permeabi	ility – Negative	air pressure		
Air pressure	Air flow	Air flow	Air flow	Class	Class
	Total	Area	Length of	Area	Length of
			joint		joint
[Pa]	[m³/h]	[m³/h/m²]	[m³/h/m]	[-]	[-]
50	0.10	0.12	0.03	4	4
100	0.10	0.12	0.03	4	4
150	0.10	0.12	0.03	4	4
200	0.10	0.12	0.03	4	4
250	0.14	0.18	0.04	4	4
300	0.30	0.38	0.08	4	4
450	1.25	1.58	0.35	4	4
600	3.34	4.21	0.94	4	4

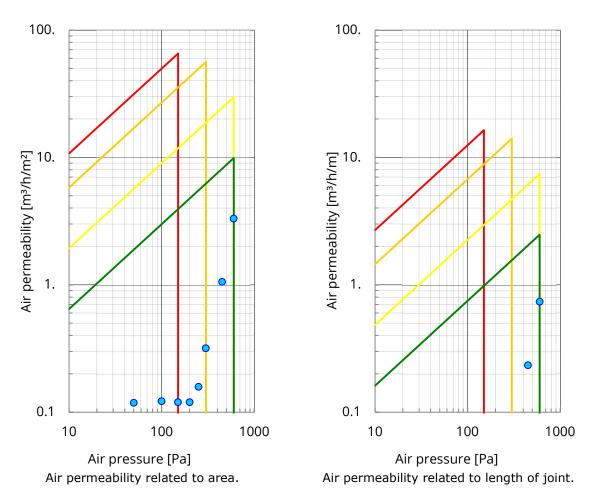


The graphs show the classification in relation to the area and the length of joint. Classes 1-4 are indicated by red. orange. yellow and green fields respectively.

Fest results – Average air permeability							
Air pressure	Air flow	Air flow	Air flow	Class	Class		
	Total	Area	Length of	Area	Length of		
			joint		joint		
[Pa]	[m³/h]	[m³/h/m²]	[m³/h/m]	[-]	[-]		
50	0.10	0.12	0.03	4	4		
100	0.10	0.12	0.03	4	4		
150	0.10	0.12	0.03	4	4		
200	0.10	0.12	0.03	4	4		
250	0.13	0.16	0.03	4	4		
300	0.25	0.32	0.07	4	4		
450	0.84	1.06	0.23	4	4		
600	2.62	3.31	0.74	4	4		

DANISH TECHNOLOGICAL INSTITUTE

Т

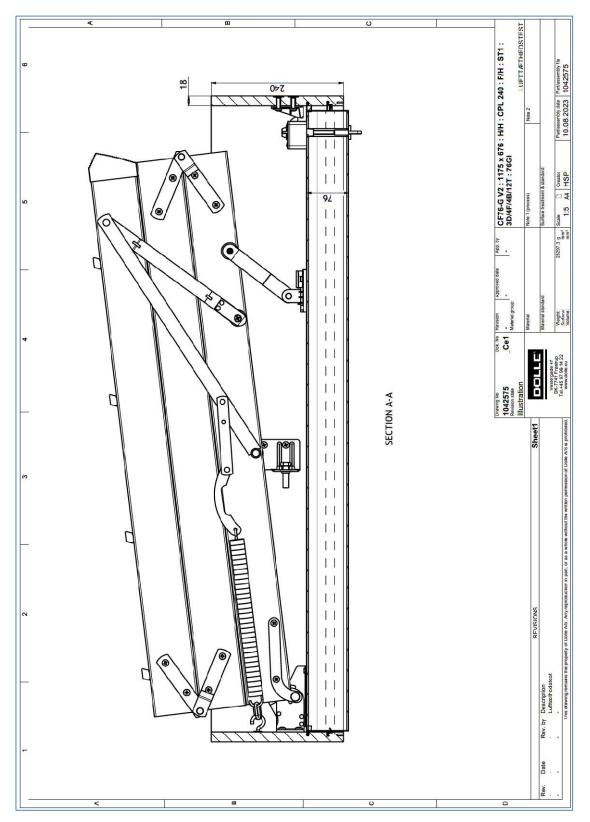


The graphs show the classification in relation to the area and the length of joint. Classes 1-4 are indicated by red. orange. yellow and green fields respectively.

REPORT NO.: 201854-2-EN Appendix 1 Page 1 of 3

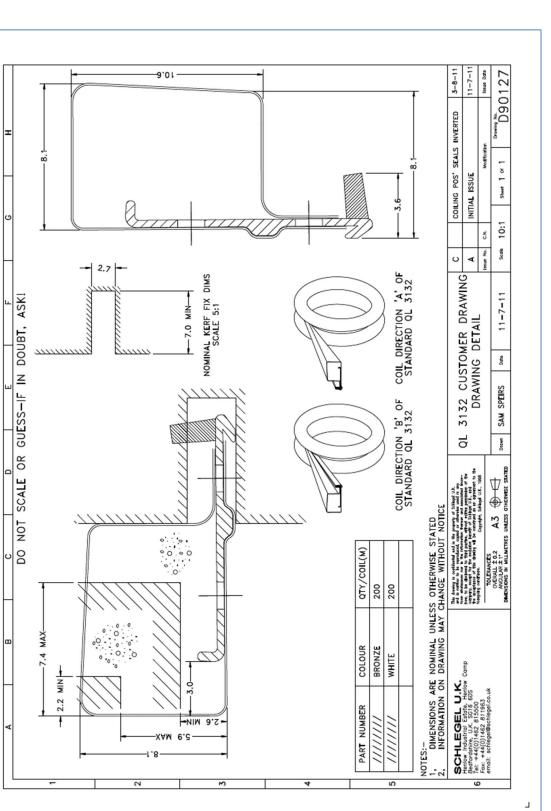


Description of specimen



REPORT NO.: 201854-2-EN Appendix 1 Page 2 of 3

Г



TEKNOLOGISK INSTITUT

REPORT NO.: 201854-2-EN Appendix 1 Page 3 of 3



